DSC 190 DATA STRUCTURES & ALGORITHMS

Lecture 3 | Part 1

Abstract Data Types

Python's list

- You can go a long time without ever knowing how list is **implemented**.
- But you knew its interface.
 - supports .append, random access, is ordered, etc.

Abstract vs. Concrete

- An abstract data type (ADT) is a formal description of a type's interface.
- A data structure is a concrete strategy for implementing an abstract data type.
 - Describes how data is stored in memory.
 - How to access the data.

Example: Stacks

- A **stack** is an ADT which supports two operations:
 - push: put a new object on to the "top"
 - pop: remove and return item at the "top"
- Often implemented using linked lists.
- But can also be implement with (dynamic) arrays.

Main Idea

A given abstract data type can be implemented in several ways, but some data structures are more natural choices than others.

Main Idea

The data structure (not the abstract data type) determines the time complexity of operations.

Aside...

So, should we use linked lists or dynamic arrays to implement a stack?

https://rust-unofficial.github.io/ too-many-lists/

Building Blocks

- Data structures are used to implement ADTs.
- But they are also used to implement more advanced data structures.
 - Example: arrays used to implement dynamic arrays.
- Arrays, linked lists are basic building blocks.

DSC 190 DATA STRUCTURES & ALGORITHMS

Lecture 3 | Part 2

Priority Queues

Priority Queues

- A **priority queue** is an abstract data type representing a collection.
- Each element has a priority.
- Supports operations¹:
 - .pop_highest_priority()
 - .insert(value, priority)
 - ▶ .is_empty()

¹and possibly more, like .increase priority

```
»> er = PriorityQueue()
»> er.insert('flu', priority=1)
»> er.insert('heart attack', priority=20)
»> er.insert('broken hand', priority=10)
»> er.pop highest priority()
'heart attack'
»> er.pop highest priority()
'broken hand'
```

Applications

- Scheduling.
- Simulations of future events.

- Useful in algorithms.
 - ► E.g., Prim's algorithm for Minimum Spanning Trees

Array Implementation

We can implement a priority queue with a (dynamic) array.

- ▶ .insert(k, p)
 - append (value, priority) pair: Θ(1) amortized time
- .pop_highest_priority()
 - ▶ find entry with highest priority: $\Theta(n)$ time
 - remove it: O(n) time

Exercise

What is the time needed for .insert and .pop_highest_priority if we maintain the array in **sorted order** of priority?

Array Implementation (Variant)

Alternatively, maintain dynamic array in sorted order of priority.

- .insert(k, p)
 - \triangleright find place in sorted order: Θ(log n) time worst case
 - ightharpoonup actually insert: $\Theta(n)$ time worst case
- .pop_highest_priority()
 - remove/return last entry: Θ(1) time

Main Idea

If we made no modifications, a sorted array would be great. But we want a data structure with quick remove/return even after being modified.

DSC 190 DATA STRUCTURES & ALGORITHMS

Lecture 3 | Part 3

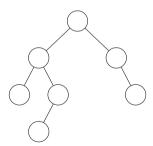
Binary Heaps

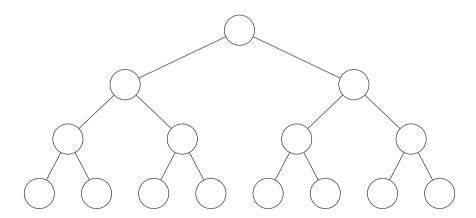
Binary Heaps

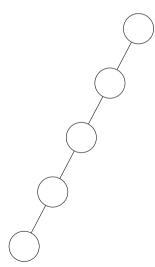
A binary heap is a binary tree data structure often used to implement priority queues.

Binary Trees

Each node has **at most** two children (left, right).

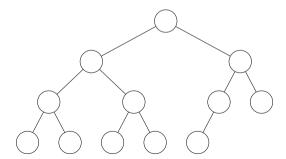






Complete Binary Trees

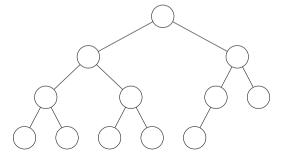
A binary tree is **complete** if every level is filled, except for possibly the last (which fills from left to right).



Node Height

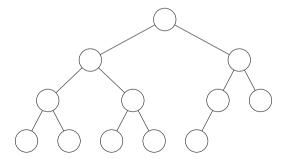
The height of node in a tree is the largest number of edges along any path to a leaf.

The height of a tree is the height of the root.



Complete Tree Height

The height of a complete binary tree with n nodes is $\Theta(\log n)$.



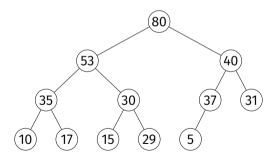
Binary Max Heap Properties

- A **binary max heap** is a binary tree with three additional properties:
 - 1. Each node has a key.
 - 2. **Shape**: the tree is complete.
 - Max-Heap: the key of a node is ≥ the key of each of its children

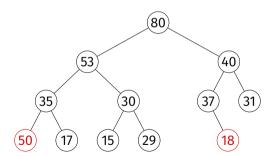
Binary Min Heap Properties

- A **binary min heap** is a binary tree with three additional properties:
 - 1. Each node has a key.
 - 2. **Shape**: the tree is complete.
 - 3. **Min-Heap**: the key of a node is ≤ the key of each of its children.

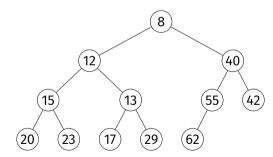
► This is a binary max-heap.



► This is **not** a binary max-heap.



► This is a binary min-heap.

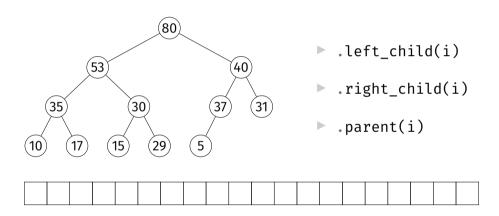


Representation

One representation: nodes are **objects** with pointers to children.

But due to completeness property, we can store a binary heap compactly in a (dynamic) array.

Array Representation



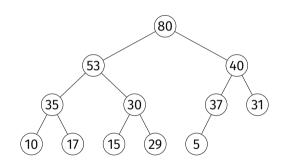
Exercise

Why would we prefer representing a binary heap with an array rather than as objects with pointers to children?

Operations

- ▶ .max()
 - Return (but do not remove) the max key
- .increase_key(i, new_key)
 - Increase key of node i, maintaining heap
- ▶ .insert(key)
 - Insert new node, maintaining heap
- ▶ .pop_max()
 - Remove max-key node, return key

.max



80 53 40 35 30 37 31 10 17 15	29	5
-------------------------------	----	---

U

.

.max

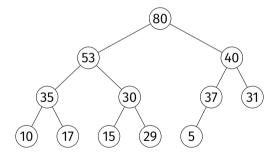
```
class MaxHeap:
    def __init__(self, keys=None):
        if keys is None:
            kevs = []
        self.keys = keys
    def max(self):
        return self.keys[0]
```

.max

► Takes Θ(1) time.

.increase_key

.increase_key(9, key=60)



80	53	40	35	30	37	31	10	17	15	29	5
----	----	----	----	----	----	----	----	----	----	----	---

.increase_key

```
def increase kev(self, ix, kev):
    if key < self.keys[ix]:</pre>
        raise ValueError('New key is smaller.')
    self.kevs[ix] = kev
    while (
            parent(ix) >= 0
            and
            self.kevs[parent(ix)] < kev
        ):
        self. swap(ix, parent(ix))
        ix = parent(ix)
```

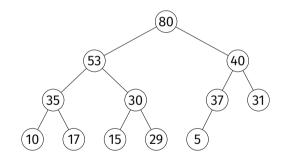
.increase_key

-

► Takes $O(\log n)$ time.

.insert

.insert(key=60)



80 53 40 35 30 37 31 10 17 15 29 5

Exercise

Implement .insert.

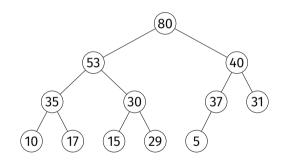
.insert

```
def insert(self, key):
    self.keys.append(key)
    self.increase_key(
        len(self.keys)-1, key
)
```

.insert

ightharpoonup Takes $O(\log n)$ time (amortized).

.pop_max_key





.pop_max_key

```
def pop_max_key(self):
    if len(self.keys) == 0:
        raise IndexError('Heap is empty.')
    highest = self.max()
    self.keys[0] = self.keys[-1]
    self.keys.pop()
    self._push_down(0)
    return highest
```

._push_down(i)

- Assume that left and right subtrees of node *i* are max heaps, but key of *i* is possibly too small.
- Push it down until heap property satisfied.
 - Recursively swap with largest of left and right child.

._push_down()

```
def push down(self, i):
    left = left_child(i)
    right = right child(i)
    if (
            left < len(self.kevs)</pre>
            and
            self.keys[left] > self.keys[i]
    ):
        largest = left
    else:
        largest = i
    if (
        right < len(self.keys)
        and
        self.keys[right] > self.keys[largest]
    ):
        largest = right
    if largest != i:
        self._swap(i, largest)
        self. push down(largest)
```

.pop max key

push down(i) takes O(h) where h is i's height

Since h = O(log n), .pop_max_key takes O(log n) time.

Summary

For a binary heap²:

```
.max \Theta(1)
.increase_key O(\log n)
.insert O(\log n)
.pop max key O(h) = O(\log n)
```

²There are other heap data structures. Fibonacci heaps have $\Theta(1)$ insert and increase key, but slower for small n.

Implementing Priority Queues

- Can use max heaps to implement priority queues.
- But a priority queue has values and keys.

```
pg.insert('heart attack', priority=20)
```

Trick

- Heap keys need not be integers.
- Need only be comparable.
- Can store key and value with a tuple.

Tuple Comparison

- ► In Python, tuple comparison is lexicographical.
 - Compare first entry; if tie, compare second, etc.

```
»> (10, 'test') > (5, 'zzz')
True
»> (10, 'test') > (10, 'zzz')
False
```

Trick

▶ Use 2-tuples: priority in 1st spot, value in 2nd.

1110

```
class PriorityQueue:
   def __init__(self):
        self. heap = MaxHeap()
   def insert(self, value, priority):
        self. heap.insert((priority, value))
   def pop highest priority(self):
        return self. heap.pop max()
   def max(self):
        return self._heap.max()
   def is empty(self):
        return not bool(self. heap.keys)
```

DSC 190 DATA STRUCTURES & ALGORITHMS

Lecture 3 | Part 4

Example: Online Median

Online Median

- **Given**: a stream of numbers, one at a time.
- **Compute**: the median of all numbers seen so far.
- Design: a data structure with the following operations:
 - ▶ .insert(number): in $\Theta(\log n)$ time
 - median(): in Θ(1) time

Review

- Given an array, we can compute the median in:
 - \triangleright $\Theta(n \log n)$ time by sorting
 - \triangleright $\Theta(n)$ (expected) time with quickselect
- But modifying the array and repeating is costly.

Exercise

How could we use **two** heaps to store a collection of numbers so that the median is at the top of one of them?

Idea

- ► Median is the:
 - **maximum** of the smallest $\approx n/2$ numbers.
 - ▶ **minimum** of the largest $\approx n/2$ numbers.

- Keep a max heap for the smallest half.
- Keep a min heap for the largest half.
- May become unbalanced.
 - Move elements between them to balance.

Example

▶ Given 5, 1, 9, 8, 10, 7, 3, 6, 2, 4

Analysis

Given a stream of n numbers, compute median, insert another, compute median again

quickselect (dyn. arr.)

- \triangleright $\Theta(n)$ time for n appends
- \triangleright $\Theta(n)$ time for quickselect
- Θ(1) time for 1 append
- \triangleright $\Theta(n)$ time for quickselect

now (double heap)

- \triangleright $\Theta(n \log n)$ time for n inserts
- Θ(1) time for median
- \triangleright $\Theta(\log n)$ time for 1 insert
- Θ(1) time for quickselect